
# CAPELLA SUITE ELECTRIC FIREPLACE





Award-winning designs imported from the UK

Manufacturer and Importer of high-end Gas, Wood and Electric Fireplaces



### **SPECIFICATIONS**

**FLAME EFFECT** Powered by Electricity

**POWER SUPPLY** 15 Amp, 120 Volt Circuit

FIREPLACE WEIGHT 117 lbs.

 VIEWABLE OPENING
 23 1/2"W x 20" H

 OVERALL SIZE
 45"W X 39 1/8" H

**HEAT OUTPUT** 1,500W (5,115 BTU/hr)

**CONFIGURATION** Single-Sided

VENTING N/A

**FRONT** UHD Non-Reflective Glass

**INTERIOR** Non-Reflective Glass

**REMOTE CONTROL** Remote, Google Home, Alexa

CERTIFICATION UL 2021:2015Ed.4+R:02Feb2021,

CAN/CSA E60335-2-30:2013Ed.3+A1;A2

# PRODUCT OPTIONS & ACCESSORIES



- Ultra-High-Definition (UHD) non-reflective front.
- Ultra Black 3-dimensional realism.
- Pre-set and user favorite programmable animations.
- Customizable colors.
- Variable flame speed.
- Variable lighting control.
- Fully animated and illuminated LED log effects.
- Remote and App controlled.
- · Manual keypad.
- Works with Google Home and Amazon Alexa.
- · Hidden heater for optional heat.

#### **FIREPLACE MODEL**

#### PRODUCT ITEM CODE

**CAPELLA SUITE** 


FLR-FP-SUITE-CAPELLA-WHITE

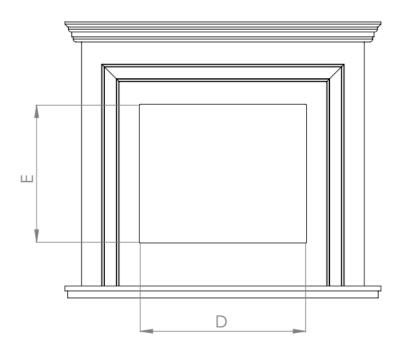
#### **FIRE MEDIA**

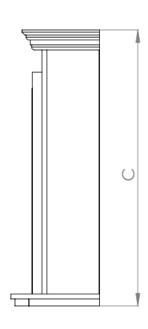


LOGS with ANIMATED EFFECTS

## **CUT SHEET**







LETTERS		Α	В	С	D	E
IN	CHES	45"	12 ½"	39 1/8"	23 ½"	20"
[MILL	IMETERS]	[1140]	[320]	[995]	[600]	[508]

### Manufactured in the United Kingdom

All products are protected by patents. Registered design and intellectual property rights. Flamerite Fires Ltd will Protect these rights.

All specifications are correct at time of publishing and are subject to change. Issues No. 1



ELECTRIC FIRES MADE IN EUROPE